


DESKS & TABLES A&D[®] TEACHER DESK



A&D® TEACHER DESK

Collaborative learning still requires leadership & Paragon's desk give today's teachers the control they need. The A&D[®] Teacher Desk creates a hub from which instructors can guide, coordinate & lead interactive classrooms. Paragon's file pedestal & pencil drawer add additional storage.





THE DIFFERENCE

There's an innate difference when you specify Paragon Furniture. We're dedicated to designing safe ϑ eco-friendly furniture that lasts. We are committed to complying with MAS certified green criteria ϑ our products are assembled in the U.S.A.

SURFACE

Fully sealed side ϑ edges to protect against spills ϑ dirt. A unique cohesive design with a metal reinforced modesty panel extending the length of the desk to enhance the durability ϑ the user's comfort.

O GLIDES

Standard adjustable base nylon glides with injected molded polypropylene sleeve accent.





SURFACE/EDGE

1/2" HPL with edgeband.

O FRAME

Lightweight K-Style frame. Floor glides integrated into design. Waterfall perforated modesty panel has a clean, lightweight design & extends smoothly down the frame to add that special touch.

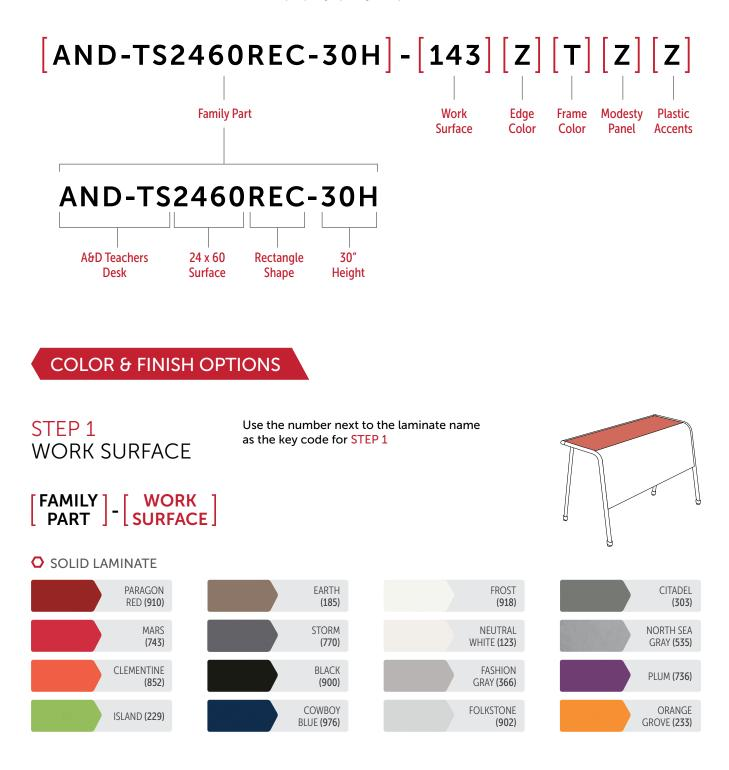






CONFIGURING A MODEL NUMBER

Refer to the Model Numbers & Product Specs section for a list of all family part model numbers in this product line. Use the chart below as a reference for how to properly specify this product.



88

• WHITEBOARD LAMINATE



O WOOD GRAIN LAMINATE





NEON

CARROT (485)



CLASSIC

	TWILL (242)
INTERPORTED AND AND ADDRESS FOR THE	
	NEUTRAL TWILL (306)

CARBON EV (890)
CITADEL WARP (511)
GRAPHITE NEBULA (994)
CLOUD NEBULA (315)



NEW COLORS



YELLOW FELT

(443)



(491)

TAILORED

LINEN (859)



ILLI (+90)	1. 1. 1. 1. 1. 1. 1. 1. 1. 1. 1. 1. 1. 1
GREEN FELT (489)	







DESKS & TABLES A&D® TEACHER DESK

STEP 2 EDGE

Use the letter next to the color name as the key code for STEP 2



FAMILY PART - WORK SURFACE COLOR





90

Use the letter next to the color name as the key code for STEP 3

FAMILY WORK EDGE FRAME PART SURFACE COLOR COLOR







STEP 4 ACCENT PAINT COLOR


Use the letter next to the color name as the key code for STEP 4

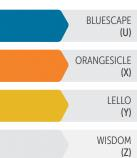
WISDOM

(Z)



FAMILY WORK EDGE FRAME MODESTY PART SURFACE COLOR COLOR PANEL









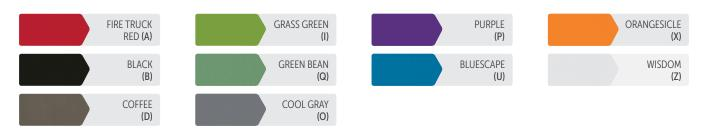


STEP 5 PLASTIC ACCENTS

Use the letter next to the color name as the key code for STEP 5



FAMILY WORK EDGE FRAME MODESTY PLASTIC PART SURFACE COLOR COLOR PANEL ACCENTS



MODEL NUMBERS & PRODUCT SPECS



A&D® TEACHER DESK

Model #	Width	Depth	Height	Weight	Freight Class
	(in)	(in)	(in)	(lbs)	(Qty 1)
AND-TS2460REC-30H	61.5	24	30	70	125

